

GMT MONTHLY MEMBERSHIP PROGRESS REPORT

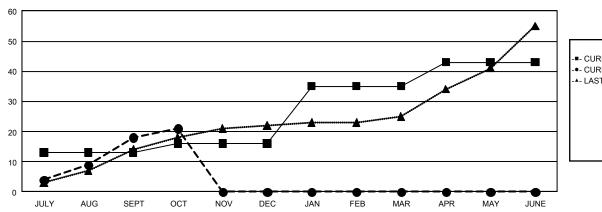
GAT Constitutional Area 5 - English Speaking Areas

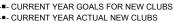
Results as of: 10/31/2023

REPORT DOES NOT INCLUDE CLUBS IN UNDISTRICTED AREAS.

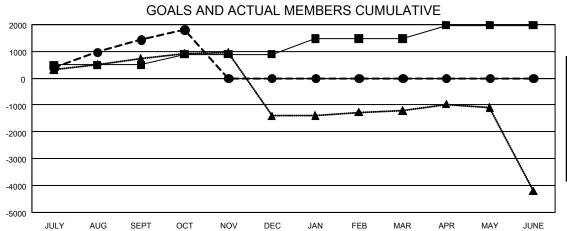
| Clubs | | | | Members | | | |
|-----------------------|---------------|-----------|---------------|-----------------------|---------------------------|-------------------------|--|
| RESULTS FOR 2023-2024 | | | | RESULTS FOR 2023-2024 | | | |
| QUARTER | NEW CLUB GOAL | NEW CLUBS | DROPPED CLUBS | QUARTER | MEMBER GROWTH NET GOAL | MEMBER GROWTH ACTUAL | DROPPED MEMBERS ACTUAL (including transfers) |
| JULY/AUG/SEPT | 13 | 18 | 7 | JULY/AUG/SEPT | 495 | 2,678 | 1,025 |
| OCT/NOV/DEC | 3 | 3 | 3 | OCT/NOV/DEC | 400 | 638 | 247 |
| JAN/FEB/MAR | 19 | 0 | 0 | JAN/FEB/MAR | 583 | 0 | 0 |
| APR/MAY/JUNE | 8 | 0 | 0 | APR/MAY/JUNE | 500 | 0 | 0 |

GOALS AND ACTUAL NEW CLUBS CUMULATIVE





-- LAST YEAR ACTUAL NEW CLUBS



| | MEMBED | GROWTH | NET | COVI |
|---|--------|--------|-------|------|
| - | MEMBER | GROWIN | INE I | GUAL |

•- MEMBER GROWTH ACTUAL

▲- LAST YEAR MEMBERSHIP ACTUAL

| DROPPED CLUBS: 10 | | 612 CLUBS OF 1,323 ADDED 1 OR | GENDER DISTRIBUTION | |
|-------------------|-------|-------------------------------|----------------------------|-----------------|
| | | MORE NEW MEMBERS | MALE | 20,824 (53.93%) |
| | | | FEMALE | 17,724 (45.91%) |
| DROPPED MEMBERS | | | | , |
| DECEASED | 51 | CLICK HERE FOR CUMULATIVE | TOTAL FAMILY UNIT MEMBERS | |
| CLUB CANCELLED | 44 | MEMBERSHIP DATA | | |
| OTHER 1,177 | | | FAMILY MEMBERS PAYING HALF | |
| TOTAL | 1 272 | | DOES | |

9,022

5,489